LAW OFFICES

Stein & Silverman, P.C.

230 So. Broad Street, 18TH Floor Philadelphia, PA 19102

ELLAS H. STEIN LEON W. SILVERMAN ALLISON LAPAT ANDREW LAPAT

Telephone: Telecopier:

(215) 985-0255 (215) 985-0342

August 14, 2003

Via Fax 610-789-9989 Steven A. Friedman, Esquire 850 West Chester Pike Havertown, PA 19083

RE Morgan v. Nevyas, et al Philadelphia County CCP, April Term 2000; No.: 002621

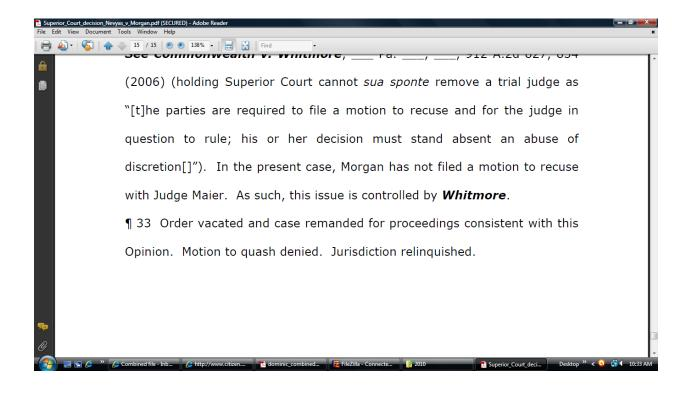
Dear Steven:

I have reviewed the printout which you sent me of Mr. Morgan's Web site Lasiksucks4u. Although I strongly believe that this web site should be removed in its entirety, Dr. Nevyas has agreed to take no legal action against Mr. Morgan provided that the changes and deletions made to the web site as shown on the print out which you sent to me are not reinserted into the web site and provided further that Mr. Morgan makes no further attempts to defame my clients. We reaffirm the statements contained in my letter of July 30, 2003 detailing the defamatory material contained in the web site at that time, but agree that if there are no further attempts at defaming my clients we will take no legal action against Mr. Morgan for his past defamatory statements.

Very truly yours

cc: Herbert J. Nevyas M.D.

http://www.citizen.org/documents/nevyasmorganopinion.pdf



https://fjdefile.phila.gov/dockets/zk_fjd_public_qry_03.zp_dktrpt_frames?case_id=031100946

09-NOV-2009 11:12 AM	WSFFD - FINDING FOR DEFENDANT	ROGERS, PETER F	09-NOV-2009 11:13 AM			
Docket Entry:	THE COURT FINDS THAT PLTFS ARE "LIMITED PURPOSE PUBLIC FIGURES" RELATIVE TO THE INSTANT DEFAMATION CASE. BY THE COURTROGERS,J 10/14/09					



Public Health Service

Food and Drug Administration 9200 Corporate Boulevard Rockville MD 20850

W.J U

MAY - 8 1997

Herbert J. Nevyas, M.D. Nevyas Eye Associates Delaware Valley Laser Surgery Institute 333 City Line Avenue Bala Cynwyd, PA 19004

Re: G970088

Sullivan Excimer Laser System (Nevyas Model) Indications for Use: LASIK for Myopia (-0.5 to -22 Diopters with up to -7 D

Astigmatism) Dated: March 18, 1997 Received: April 8, 1997

Dear Dr. Nevyas:

The Food and Drug Administration (FDA) has reviewed your investigational device exemptions (IDE) application. We regret to inform you that your application is disapproved and you may not begin your investigation. Our disapproval is based on the deficiencies listed below. Because your excimer laser system, which you have told us is being used to treat patients, has neither an approved application for premarket approval (PMA) under section 515(a) of the Federal Food, Drug and Cosmetic Act (the Act), nor an IDE under section 520(g), your device is adulterated under section 501(f)(1)(B). This is to advise you that, consequently, any use of these devices to treat patients is a violation of the law.

Our disapproval of your IDE is based on the following deficiencies:

On page 22 you indicate that cadaver eyes were ablated with the laser and topography measurements were taken to verify uniformity of ablation. Since your submission contains no actual ablation profiles (other than the theoretical ablation patterns in Attachment 3.4.1.3.A-1) which show that the laser can actually function as designed, please provide the corneal topographies of the cadaver eyes, or provide corneal topographies from your previous clinical studies.

You have not provided a sufficiently detailed scientific and technical analysis of the following critical engineering aspects of your device. Please provide this information for each refractive indication being studied: FDA **P**

١

2.



Public Health Service

Food and Drug Administration 9200 Corporate Boulevard Rockville MD 20850

JUL 29 1997

Herbert J. Nevyas, M.D. Nevyas Eye Associates Delaware Valley Laser Surgery Institute 333 City Line Avenue Bala Cynwyd, PA 19004

Re: G970088/A1 and A3 Device name: Sullivan Excimer Laser System (Nevyas Model) Dated: July 3 and 21, 1997 Received: July 8 and 22, 1997

Dear Dr. Nevyas:

On July 8 and 22, 1997, the United States Food and Drug Administration (FDA) received the amendments to your investigational device exemption (IDE) application that you submitted for your excimer laser system for use in refractive eye surgery. FDA has started to review this application. We have determined, however, that additional information is required in order to complete this review.

Excimer laser systems are Class III devices within the meaning of section 513(f) of the Federal Food, Drug, and Cosmetic Act (the Act). Accordingly, a physician may not use an excimer laser system to treat patients unless there is in effect an approved premarket approval application (PMA) or an approved IDE for that device.

FDA is aware that a number of physicians are using lasers for refractive surgery to treat patients even though there is no PMA or IDE in effect for their lasers. Based on the results of our investigations, we believe that you are currently using your laser to treat patients.

FDA ()

0013



Public Health Service

Food and Drug Admi istration 9200 Corporate Bouli /ard Rockville MD 20850

Herbert J. Nevyas, M.D. Nevyas Eye Associates Delaware Valley Laser Surgery Institute 333 City Line Avenue Bala Cynwyd, PA 19004

AUG 7 1997

 Re: G970088/A1, A3 and A4
 Sullivan Excimer Laser System (Nevyas Model)
 Indications for Use: LASIK for Myopia (-0.5 to -6.75 Diopters with up to -7 D Astigmatism)
 Dated: July 3, 21, and 29, 1997
 Received: July 8 and 22, and August 1, 1997
 HCFA Reimbursement Category: A2 (for procedures to request re-evaluation of the categorization decision, please see the appropriate enclosure)
 Annual Report Due: August 7, 1998

Dear Dr. Nevyas:

The Food and Drug Administration (FDA) has reviewed the amendments to your investigational device exemptions (IDE) application. Your application is conditionally approved because you have not adequately addressed deficiency #2 cited in our May 8, 1997 disapproval letter. You may begin your investigation, using a revised informed consent document which corrects deficiency #1 (below), after you have obtained institutional revier board (IRB) approval, and submitted certification of IRB approval to FDA. Also, we are in receipt of your certification (Amendment 4 received August 1, 1997) that you have not used the laser as of the close of business on July 28, 1997, and that you will not use the laser unle s and until FDA approves the IDE application for your device. You are reminded that when the agency has approved (conditionally or otherwise) an IDE for a device, all treatments with that device after the date of FDA approval of the IDE are treatments under the IDE; consequently, the device may be used to treat only the number of subjects approved in the IDE and only for the indications approved in the IDE. Your investigation is limited to one institution and 100 subjects for Low Myopia (-0.5 to -6.75 D) plus Astigmatism (up to -7.D).

This approval is being granted on the condition that, within 45 days from the date of this letter, you submit information correcting the following deficiencies: FDA

1. Since your ablations are clearly non-spherical, as well as multifocal, you should provide a much stronger caution to your prospective subjects regarding the ability to see well in low light level situations. Please amend the risk section of your informed consent document with additional

Food and Drug Administratic 9200 Corporate Boulevard Rockville MD 20850

OCT - 3 1997

Herbert J. Nevyas, M.D. Nevyas Eye Associates Delaware Valley Laser Surgery Institute 333 City Line Avenue Bala Cynwyd, PA 19004

Re: G970088/S2, S3, and S4

Sullivan Excimer Laser System (Nevyas Model)
Indications for Use: LASIK to correct myopia of -0.5 to -15 Diopters (D) with up to -7 D of astigmatism for protocol NEV-97-001 Myopia; and, LASIK enhancement to correct myopia of eyes previously treated with this laser
Dated: August 28, September 10 and September 19, 1997
Received: September 9, 12, and 22, 1997
Annual Report Due: August 7, 1998

Dear Dr. Nevyas:

·....

The Food and Drug Administration (FDA) has reviewed supplements 2, 3 and 4 to your investigational device exemptions (IDE) application. Supplement 2 requests a protocol deviation to treat two anisometropic patients (one eye at -10 D and one eye at -7.50 D); you were granted permission by telephone on September 9 to treat these two anisometropic patients. We acknowledge receipt of your institutional review board (IRB) approval (supplement 3). Supplement 4 responds to our conditional approval letter of August 7, 1997 and requests: an increase in treatment range from -6.75 D to -22 D; approval to study simultaneous bilateral treatment; and, approval to retreat approximately 125 patients

FDA cannot approve your request to study LASIK in higher myopes up to -22 D because you have not provided adequate data to support safe use above -15 D. FDA will conditionally approve, however, a study at this time of LASIK in 25 subjects with myopia -7 D to -15 D with up to -7.00 D of astigmatism; please see the conditions of approval below. If you agree to conduct your investigation within the modified limit, you may implement that change at the institution enrolled in your investigation where you have obtained institutional review board (IRB) approval. If you do not agree to this modified limit, you should consider this letter as a disapproval of your request for an expansion of the investigation, and you have an opportunity to request a regulatory hearing as described in the enclosure "Procedures to Request a Regulatory Hearing."

FDA cannot approve your request to study enhancements on up to 125 of your prior clinical patients, because you have not provided adequate preliminary data to demonstrate safety of,



Public Health Service

Food and Drug Administration 9200 Corporate Boulevard Rockville MD 20850

DEC | 6 1997

Herbert J. Nevyas, M.D. Nevyas Eye Associates Delaware Valley Laser Surgery Institute 333 City Line Avenue Bala Cynwyd, PA 19004

DEPARTMENT OF HEALTH & HUMAN SERVICES

Re: G970088/S5

Sullivan Excimer Laser System (Nevyas Model)
Indications for Use: LASIK to correct myopia of -0.5 to -15 Diopters (D) with up to -7 D of astigmatism for protocol NEV-97-001 Myopia; and, LASIK enhancement to correct myopia of eyes previously treated with this laser
Dated: November 12, 1997
Received: November 17, 1997
Annual Report Due: August 7, 1998

Dear Dr. Nevyas:

The Food and Drug Administration (FDA) has reviewed the supplement to your investigational device exemptions (IDE) application. Your application remains conditionally approved because your supplement adequately addressed only deficiency 2 cited in our October 3, 1997 letter. You may continue your investigation at the institution where you have obtained institutional review board (IRB) approval. Your investigation is limited to one institution and 150 subjects: 100 subjects for low myopia (-0.5 to -6.75 D myopia plus up to -7 D astigmatism); 25 subjects for high myopia (-7 to -15 D with up to -7 D astigmatism); and, 25 subjects for previously treated subjects (-0.5 to -15 D myopia with up to -7 D astigmatism).

This approval is being granted on the condition that, within 45 days from the date of this letter, you submit information correcting the following deficiencies:

- You have stated that you currently are working on plans for a fail-safe mechanism for your device. Please submit an engineering plan and time-table for retrofitting your device with an adequate fail-safe mechanism. This mechanism should include a safe means to complete the treatment. FDA 0 0032
- 2. Regarding retreatments (enhancements), your data do not appear to support enhancement after 8 weeks postoperatively. It is possible that there is merely a matter of differences in interpreting your data. Please provide your stability data according to the tables enclosed (see enclosure, "Stability of Manifest Refraction"). Also, please submit a retreatment study plan. You may begin retreatment procedures only after. FDA has reviewed that data and approved your retreatment study plan.

	HEALTH AND HUMAN SERVICES
FOOD AND DRUG ADMINISTRATION	D DRUG ADMINISTRATION

JSTRICT OFFICE ADDRESS AND PHONE NUMBER US Food and Drug Administration Rm. 900 US Customhouse, 2nd and Chestnut Sts. Phila. PA 19106 (215) 597-4390			DATE(S) OF INSPECTION	17 10/2001
			4/19,20, 23-30, 30, 5/1-	
		FEI NUMBER 2531320		
ME AND TITLE OF INDIVIDUAL	TO WHOM REPORT IS ISSUED	l		
: Dr. Herbert J. Nevyas M	D	STREET ADDRESS		
FIRM NAME Medical Director		2 Bala Plaza, 333 City Ave		
CITY, STATE AND ZIP CODE Bala Cynwyd PA 19004		TYPE OF ESTABLISHMENT INSPECTED Sponsor/Clinical Investigator		
he indicated study, "La reatment of Refractive	ions refer to the Investigation ASIK (Laser Intrastromal Ker e errors: Myopia with and with mentation to show that the C	atomileusis) with hout Astigmatism'	an Excimer Laser in	the Surgical
significant deviation	s to the protocol [per IRB requ	irements] prior to	implementation.	, 0
not approve the pop	ulation increase until August 2	28, 2000, 20 mont	hs later	
dated by the Clinica There was a lapse o 8/29/2000 according	plying with the Investigator A I Investigator at the beginning f IRB approval for the protoco g to IRB lapse notices and the	of the Clinical St ol: NEV-97-001 fr IRB annual re-ap	udy om 8/3/2000 until proval letter.	
dated by the Clinica There was a lapse o 8/29/2000 according	I Investigator at the beginning f IRB approval for the protoco g to IRB lapse notices and the	of the Clinical St ol: NEV-97-001 fr IRB annual re-ap	udy om 8/3/2000 until proval letter.	
dated by the Clinica There was a lapse o 8/29/2000 according	l Investigator at the beginning f IRB approval for the protoco g to IRB lapse notices and the	of the Clinical St ol: NEV-97-001 fr IRB annual re-ap	udy om 8/3/2000 until proval letter.	
dated by the Clinica There was a lapse o 8/29/2000 according	I Investigator at the beginning f IRB approval for the protoco g to IRB lapse notices and the	of the Clinical St ol: NEV-97-001 fr IRB annual re-ap	udy om 8/3/2000 until proval letter.	
dated by the Clinica There was a lapse o 8/29/2000 according	I Investigator at the beginning f IRB approval for the protoco g to IRB lapse notices and the	of the Clinical St ol: NEV-97-001 fr IRB annual re-ap	udy om 8/3/2000 until proval letter.	
dated by the Clinica There was a lapse o 8/29/2000 according	I Investigator at the beginning f IRB approval for the protoco g to IRB lapse notices and the	of the Clinical St ol: NEV-97-001 fr IRB annual re-ap	udy om 8/3/2000 until proval letter.	
dated by the Clinica There was a lapse o 8/29/2000 according	I Investigator at the beginning f IRB approval for the protoco g to IRB lapse notices and the	of the Clinical St ol: NEV-97-001 fr IRB annual re-ap	udy. om 8/3/2000 until proval letter.	DATE ISSUED May 10, 2001



Food and Drug Administration 9200 Corporate Boulevard Rockville MD 20850

7 1998 JUL

Herbert J. Nevyas, M.D. Nevyas Eye Associates Delaware Valley Laser Surgery Institute 333 City Line Avenue Bala Cynwyd, PA 19004

Re:

G970088/S10

Sullivan Excimer Laser System (Nevyas Model) Indications for Use: LASIK (Laser-Assisted In Situ Keratomileusis) to correct myopia of -0.5 to -15 Diopters (D) with up to -7 D of astigmatism for protocol NEV-97-001 Myopia; and, LASIK retreatment to correct myopia and myopic astigmatism.

Dated: June 3, 1998 Received: June 8, 1998

Next Annual Report Due: August 7, 1998

Dear Dr. Nevyas:

The Food and Drug Administration (FDA) has reviewed the supplement to your investigational device exemptions (IDE) application addressing glare testing validation and proposing an expansion of your investigation to include both myopic and hyperopic retreatments (enhancements). FDA cannot approve your request as proposed because you have not shown stability of manifest refraction, and you have not presented sufficient detail for your hyperopic retreatment. FDA will conditionally approve, however, an expansion to include myopia and myopic astigmatism retreatments at this time. If you agree to conduct your investigation within the modified limit (myopia and myopic astigmatism retreatments only), you may implement that change at the institution where you have obtained institutional review board (IRB) approval. Your investigation is limited to 1 institution and 225 subjects: 150 subjects (300 eyes) for low myopia (-0.5 to -6.75 D myopia plus up to -7 D astigmatism); 50 subjects (100 eyes) for high myopia (-7 to -15 D with up to -7 D astigmatism); and, 25 subjects (50 eyes) for enhancements of subjects treated prior to IDE approval (-0.5 to -15 D myopia with up to -7 D astigmatism).

If you do not agree to this modified limit, you should consider this letter as a disapproval of your request for an expansion of the investigation, and you have an opportunity to request a regulatory hearing as described in the enclosure "Procedures to Request a Regulatory 0042 FDAU Hearing."

Since FDA believes this change affects the rights, safety or welfare of the subjects, you must also obtain institutional review board (IRB) approval before implementing this change --) in vour investigation (21 CFR 812.35(a)).



Public Health Service

JAN - 7 1999

Food and Drug Administrati 2098 Gaither Road Rockville MD 20850

Herbert J. Nevyas, M.D. Nevyas Eye Associates Delaware Valley Laser Surgery Institute 2 Bala Plaza 333 City Avenue Bala Cynwyd, Pennsylvania 19004

Dear Dr. Nevyas:

During the period of October 6 through November 2, 1998, Nevyas Eye Associates was visited by Mr. Ronald Stokes, an investigator from the Food and Drug Administration's (FDA) Philadelphia District Office. The purpose of that visit was to inspect your activities as a sponsor and clinical investigator of studies of laser assisted in situ keratomileusis (LASIK) for the treatment of myopia, with or without astigmatism, with the Sullivan Excimer Laser, Nevyas model, to determine if they complied with applicable FDA regulations. Excimer lasers are devices as that term is defined in Section 201(h) of the Federal Food, Drug, and Cosmetic Act (the Act).

The inspection was conducted under a program designed to ensure that data and information contained in requests for Investigational Device Exemptions (IDE), Premarket Approval Applications (PMA), and Premarket Notifications [510(k)] are scientifically valid and accurate. Another objective of the program is to ensure that human subjects are protected from undue hazard or risk during the course of scientific investigations.

Our review of the inspection report submitted by the district revealed deviations from Title 21, <u>Code of Federal Regulations</u>, (21CFR), Part 812 - Investigational Device Exemptions and Part 50 - Protection of Human Subjects and Section 520(g) of the Act. The deviations noted during the inspection were listed on form FDA-483, "Inspectional Observations," which was presented to and discussed with you at the conclusion of the inspection. We acknowledge receipt of a November 30 response to the deviations from your consultant, Barbara S. Fant, Pharm. D.

It was noted on the form FDA-483 that two subjects had undergone simultaneous bilateral LASIK surgery prior to IDE approval for bilateral treatment. The response states that the original conditional approval of your IDE, dated 8/7/98, had included simultaneous bilateral surgery but that this approval had been rescinded for all Sullivan laser users on 10/3/97. Enclosed with the response was a copy of a letter to Dr. Everette Beers, Office of Device Evaluation (ODE), from Dr. Richard H. Sterling dated 10/23/97, which notes that two surgeries had been performed under the IDE study but that no additional bilateral procedures would be performed until specific IDE approval had been received. Dr. Beers confirmed that it had been assumed by Dr. Nevyas and other excimer investigators that IDE approval included bilateral

FDA N 0049



Public Health Service

Food and Drug Administrat 9200 Corporate Boulevard Rodevilla MD 20850

JAN 2 0 1999

Herbert J. Nevyas, M.D. Nevyas Eye Associates Delaware Valley Leser Surgery Institute 333 City Line Avenue Bala Cynwyd, PA 19004

Re:

G970088/S15 Sullivan Excimer Laser System (Nevvas Model)

Indications for Use: LASIK (Laser-Assisted In Sim Keratomileusis) to correct myopia of -0.5 to -15 Diopters (D) with up to .7 D of astigmatism for protocol NEV-97-001 Myopia; and, LASIK retreatment to correct myopia and myopic astigmatism of eyes ucated with this lasor prior to IDE approval

Dated: January 5, 1999

Received: January 6, 1999 A-2 HCFA Category: Next Annual Report Due: August 7, 1999

Dear Dr. Nevyas:

The Food and Drug Administration (FDA) has reviewed the supplement to your investigational device exemptions (IDE) application providing validation data for the contrast sensitivity study. You have corrected the deficiency cited in our September 24, 1998 conditional approval letter. Your application is approved, and you may continue your investigation at the institution enrolled in your investigation where you have obtained institutional raview board (IRB) approval. Your investigation is limited to one institution and 1015 subjects (2030 eyes); 990 subjects (1980 eyes) for myopia (- 0.5 to -15 D with up to -7 D astigmatism); and, 25 subjects (50 eyes) for enhancements of subjects treated prior to IDE approval (-0.5 to -15 D myopia with up to -7 D astigmatism).

Please be aware of the following:

In Table 1-1, the data appear to be quite scattered, with some subjects actually increasing in sensitivity during glare (e.g., see BC & CB at 3 cycles per degree (CPD)), while others are severely compromised (see ZM). In order to reduce variability in the data in the contrast sensitivity study, the person administering the test should have experience in this test and the subjects should be well trained prior to testing.

FDA 0 0052

FEB 0 9 2001

Public Health Service

Food and Drug Administration 9200 Corporate Boulevard Rockville MD 20850

JAN 3 0 2001

Herbert J. Nevyas, M.D. Nevyas Eye Associates Delaware Valley Laser Surgery Institute 333 City Line Avenue Bala Cynwyd, PA 19004

G970088 Re:

Sullivan Excimer Laser System (Nevyas Model)

DEPARTMENT OF HEALTH & HUMAN SERVICES

Indications for Use: LASIK (Laser-Assisted In Situ Keratomileusis) to correct myopia of -0.5 to -15 Dipoters (D) with up to -7 D of astigmatism for protocol NEV-97-001 Myopia; and, LASIK retreatment to correct myopia and myopic astigmatism of eyes treated with this laser prior to IDE approval

Dear Dr. Nevyas:

The Food and Drug Administration (FDA) granted approval of your investigational device exemptions (IDE) application on August 7, 1997. As part of your responsibilities as sponsor of a significant risk device investigation, you are required to submit a progress report to FDA and to all reviewing institutional review boards (IRBs) on at least a yearly basis. We have not received a response to FDA's November 10, 1999 request for additional information regarding your August 1998 - August 1999 annual progress report (enclosed). In addition, please provide your annual progress report for the year August 1999 - August 2000.

Please submit your response to FDA's November 10, 1999 letter and your year 2000 annual progress report to FDA within 45 days from the date of this letter. The information should be identified as an IDE supplement referencing the IDE number above, and must be submitted in triplicate to:

> IDE Document Mail Center (HFZ-401) Center for Devices and Radiological Health Food and Drug Administration 9200 Corporate Boulevard Rockville, MD 20850

If you do not provide the requested information within 45 days from the date of this letter, we may take steps to propose withdrawal of approval of your IDE application.

. FDA 0 0056



Public Health Service

Food and Drug Administratio 9200 Corporate Boulevard Rockvilla MD 20850

JUL 2 5 200

Herbert J. Nevyas, M.D. Nevyas Eye Associates Delaware Valley Laser Surgery Institute 333 City Line Avenue Bala Cynwyd, PA 19004

G970088/S20 Re:

Sullivan Excimer Laser System (Nevyas Model) Dated: June 21, 2001 Received: June 25, 2001 Next Annual Report Due: August 7, 2001

Dear Dr. Nevyas:

The Food and Drug Administration (FDA) has reviewed the supplement to your investigational device exemptions (IDE) application proposing two new clinical protocols to evaluate the spherical ablation algorithm. We regret to inform you that your supplement is disapproved and you may not implement the change in your investigation. Our disapproval is based on the following deficiencies which, unless otherwise specified, relate to both protocols:

- 1. You have stated that subjects will be evaluated preoperatively and 1 day, 1 week, and 1, 3, and 6 months post-LASIK, and that a final exam will be conducted at least 3 months after the time when refractive stability is achieved. For new indications, where the time point of stability is not established, we recommend 24 months of follow-up. We consider all indications using the new, spherical ablation algorithm to be "new" indications. Please revise your protocol, case report forms, and consent form accordingly, or justify not doing so. Please add evaluations for each study eye at 9, 18, and 24 months postoperatively regardless of the individual subjects' postoperative refractive stability. You may request to modify your protocol if the preliminary data indicate earlier stability of the cohort. Please note that the point of stability may differ for different refractive indications, e.g., low spherical myopia only, high spherical myopia only, low myopia with astigmatism, high myopia with astigmatism, spherical hyperopia, and hyperopia with astigmatism.
 - 2. You have identified target values at the "mean time of stability" and you have defined stability as "two manifest refraction spherical equivalent (MRSE) measurements taken at two consecutive visits that are at least 2 to 3 months apart that are within 1.0 D of each other". The FDA normally evaluates target values at the point of stability defined as the time point when 95% of the eyes have a change of \leq 1D of MRSE between 2 refractions performed at least 3 months apart. Please revise your protocol in order to be consistent with the FDA's definitions. FDA 0 0066



Food and Drug Administratic 9200 Corporate Boulevard Rockville MD 20850

Herbert J. Nevyas, M.D. Delaware Valley Laser Surgery Institute 333 City Line Avenue Bala Cynwyd, PA 19004

AUG | 6 2001

Re: G970088/S22 Nevyas Excimer Laser Dated: July 20, 2001 Received: July 23, 2001 Annual Report Due: August 7, 2001 (overdue)

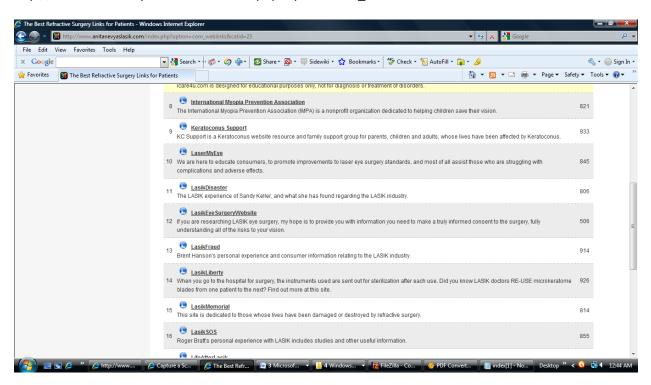
Dear Dr. Nevyas:

The Food and Drug Administration (FDA) has reviewed the supplement to your investigational device exemptions (IDE) application proposing the validation for Appollo Software. We regret to inform you that your supplement is disapproved and you may not implement the change in your investigation. Our disapproval is based on the following deficiencies:

- 1. An important function of the software in the device is to control the beam delivery hardware (iris size, slot movement, synchronizing iris/slot with laser pulses, etc.) in the creation of an ablation pattern. This area, however, is not discussed at all in the Software Requirement Specifications document. Please provide a step-by-step description, from the very first pulse to the last pulse, of how the ablation pattern(s) to be used in this study is(are) to be created by the device. This description should include specific values for the starting size for the iris, starting position for slot, the amount to incremental change for iris or slot, etc.
- 2. The provided Hazard Analysis and Test Data appear to be limited to the user-interface function of the software. Given all the functions of the software, please identify those that are either safety critical or safety-related (see the Checklist of Information Usually Submitted in an IDE for Refractive Surgery Lasers, section 3.4.1.3 D, available at http://www.fda.gov/cdrh/ode/2093.html), and discuss how those safety functions were validated.
- 3. The Revision History Log is only up to version 3.22. Please update it to include all revisions up to version 3.66, which appears to be the latest version for the software.

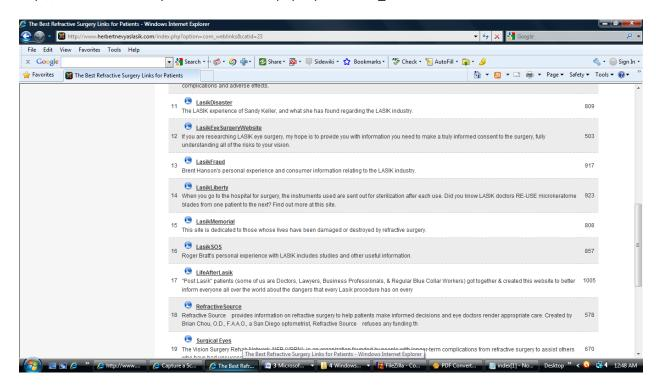
FDA ()

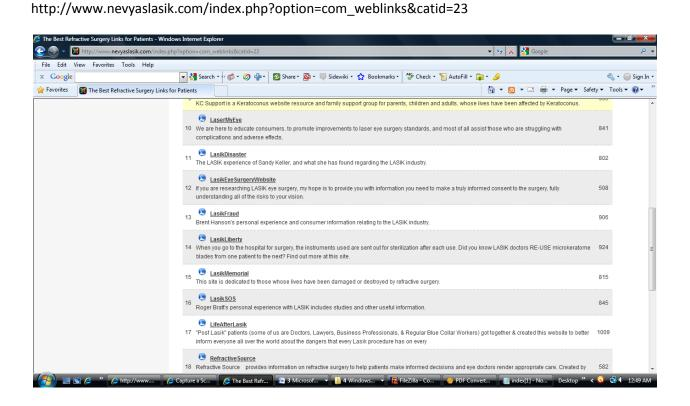
N N7.5



http://www.anitanevyaslasik.com/index.php?option=com_weblinks&catid=23

http://www.herbertnevyaslasik.com/index.php?option=com_weblinks&catid=23





http://www.citizen.org/Page.aspx?pid=2306





Nevyas Eye Associates / Delaware Valley Laser Surgery Institute

Herbert J. Nevyns, N. D. Refeactive, Cataraci, and Corneal Surgery

Joann Y. Mavyas, M.O. Colaraci and Gloucomo Surgery and Therapy

Anira Nevyan -Wallsee, M.D. Refroctive, Catoract and Corneal Surgery

Mittchell E. Stein, M.D. Reinal Disease, Glavcoma Medical and Surgical Ophihalmalogy

Vipin K. Goyal, M.O. Corneal Surgery: Glaucoma and Refractive Surgery

Edward A. Deglin, M.D. Vureo-retinol Disease and Surgery

Joshus M. Greene, M.D. Vitreo-retinol Disease and Surgery

Amiram Shapira, 50.D., M.S. Ophthalone Plastic Surgery Ocular Moulity

Kenneth Morgenstein, M.D. Cosmetic Geuloplastic Surgery Facial and Reconstructive Surgery Medical Review Unit

NJMVC P. C. Box 173 Trenton, NJ 08666-0173

> RE: Mr. Dominic Morgan Pennsylvania Driver's License

July 31, 2007

To Whom It May Concern:

I have serious concerns about the driving skills of Mr. Dominic Morgan (DOB of Calternate older address and a statement of the second s

It is my understanding that Mr. Morgan maintains a valid New Jersey driver's license, even though he is no longer licensed in Pennsylvania. I examined Mr. Morgan from an ophthalmologic standpoint several years ago, and he reported vision as low as 20/200 in each eye when I last saw him I know that he has been judged legally blind after an examination by Dr. John D. Dugan, Jr. in Voorhees, NJ, and that he is presently receiving Social Security Disability payments because of his legal blindness.

I think that Mr. Morgan should be re-evaluated by your impartial examiner and his license revoked if he does not measure up to the appropriate visual standard. I would not want to be responsible for allowing a legally blind driver to be on the highway.

Sincerely.

To Whom It May Concern:

hereby certify tha this HIN/IIS IS & TRUE COPY Chief Administrato

e-mail address; nevyas@aol.com Two Bala Plaza
 333 City Avenue
 Bala Cycwyd, PA 19004
 610-668-2777
 Fax 610-668-1509

1528 Walnut Street
 Suite 1501
 Philadelphia, PA, 19102
 215-790-0661
 Fex, 215-790-0652

Central Square
 2455 Grant Avenue
 Philadelphia, PA 19114
 215-673-2020
 Pax 215-969-6375

 1001 E Lincoln Drive West Greentree Executive Campus Mariton, NJ 08053 856-985-9797 Pax 856-985-1191